



Corporate **Presentation**

www.larespana.com

May 2017

Index

01

02

03

04

05

06

Company Description Portfolio

Retail Strategy Non-Retail Strategy Financial Results Closing Remarks











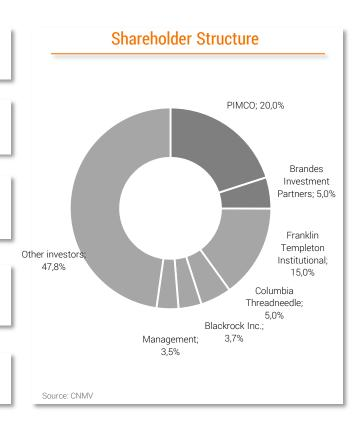






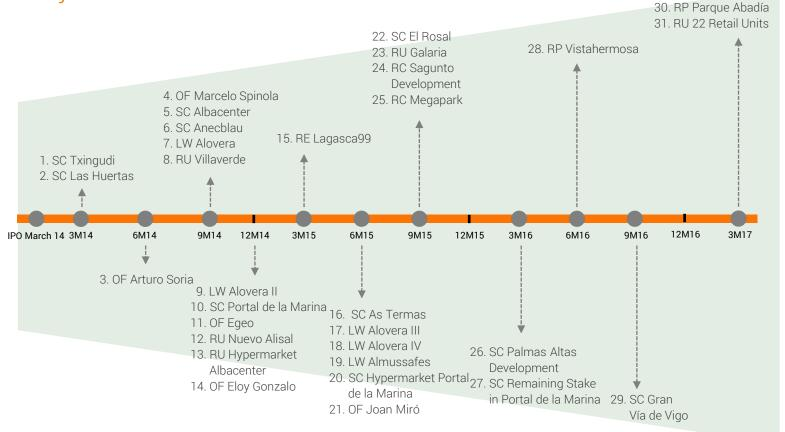
Snapshot

- ✓ First IPO of a Spanish REIT listed on the Spanish Stock Exchange
- ✓ Focused on creating both sustainable income and strong capital returns for shareholders
- Lar España is managed by Grupo Lar, private Real Estate Asset Manager, Investor and Developer with a 40 year track record of international experience
- Lar España is a leader in retail, due to the size of the portfolio and the quality of the assets as well as the capacity and quality of its management
- ✓ A clear investment opportunity in a unique shopping experience platform





Major milestones since 2014



€1.4 Bn of assets in 31 acquisitions since IPO



Retail platform + non-retail assets



Retail

Top retail player

Leading Shopping Centres in their catchment area

Retail parks with proven demand and profitability potential

Good quality properties with excellent access and visibility

77% GAV



Offices

Offices in consolidated locations of Madrid and Barcelona with good connections / public transport

Recurrent activity with selective rotation

12% GAV



Logistics

Focus on logistic properties on a selective basis with low rents, low capital values and high yields

> 6% GAV



Residential

Development of first homes in niche markets without zoning risk, limited supply and clear demand

> 5% GAV

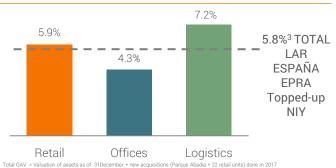


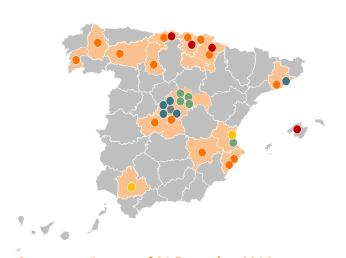
Main Figures

GAV (€Mn) **EPRA Annualized Net Rent (€Mn)** Logistics Residential Logistics 8% Offices Offices 6% 12% €1,386¹ ~€70² Retail Dev Retail 4% 86% Retail

EPRA Topped-up NIY as of 31 December 2016

73%





Occupancy Rate as of 31 December 2016





^{2.} EPRA annualized rent as of 31 December 2016 + estimated EPRA annualized rent of new acquisitions in 2017

^{3.} Marcelo Spinola's EPRA Topped-Up NIY and EPRA Occupancy rate is not calculated due to the lack of representativeness. To calculate the Topped-up NIY for the total portfolio we have excluded the data from Marcelo Spinola.

Strengths



Unique exposure to real estate retail assets and the Spanish consumer recovery



Resilient prime dominant shopping centers in attractive catchment areas



Recurrent cash flow generation from a 6.6% Net Initial Yield on cost



Upside potential from acquisitions done at attractive capital values with **potential for revaluation**



Upside from our value added approach including repositioning and selectively development to create **unique shopping experience destinations**



A complementary opportunistic approach on logistics and offices investments



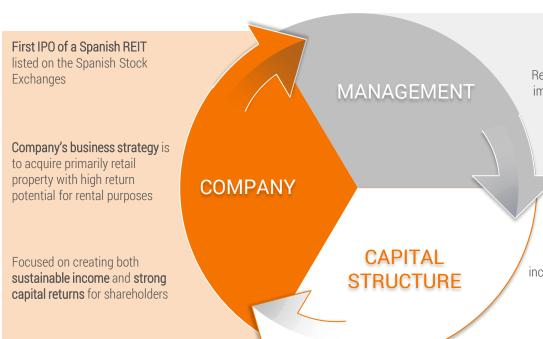
Proven recurrent access to **off-market transactions**



Top management team with strong track record and delivering results



Lar España Strategy



Special focus on **under managed**assets

Real Estate Manager with objective of implementing an **Active Management**Strategy in order to deliver "Alpha"

>100 Real Estate experts contributing to Lar España's value delivery

38%¹ Net LTV

Diversification of sources of funding including bank and debt capital markets

Highly compelling 2.2% cost of debt

Back loaded debt amortization profile



Retail Assets

Focus on shopping centres and retail parks



Key assets in their catchment areas

- Prime assets in their area of influence
- Close to 500,000 sqm GLA



Locations

Locations selected based on:

- Level of competition
- Current GDP per capita and future growth outlook
- Impact of tourism as an additional factor in some assets



Unique platform

A unique platform, which provides an attractive position with retailers and the opportunity to consolidate existing economies of scale



Strength of the portfolio

Strength based on:

- Size of the portfolio (top-3)
- Average size of the centres (2nd in Spain)
- Quality and attractiveness of assets



Non-Retail Assets

Opportunistic approach to other assets



Core locations

- Luxury residential for sale
- Offices in Madrid and Barcelona
- Logistics in main markets as a good complement to retail



Focus on value added assets

Management as a key element to make acquisitions and generate differential value, taking advantage of Grupo Lar's platform in Spain

All assets



Development

Using experience and capacity of development as a differentiating element to achieve better returns with moderate risk



Asset Rotation

Rotation of assets held for at least three years based on value generation and returns



Corporate Governance as a priority

Lar España has prioritized best-in-class corporate governance

Pledge to guarantee that the Company's governance structures are adequately integrated and functioning as intended

Objectives of the Action Plan



Ensuring strong governance

- ✓ Transparency
- ✓ Business ethics
- ✓ Corporate social responsibility



Transparency in management

- ✓ Director activities
- ✓ Selection and Remuneration
- ✓ Training



Continuous monitoring

- ✓ Regulatory compliance
- Evaluating & improving board's performance
- ✓ Regular reporting



Governance Structure

Independent and experienced Board: 4 independent directors (4 out of 5)

Critical Activities internalized

José Luis del Valle

Chairman and Independent Director

Roger Cooke

Independent Director Pedro Luis Uriarte

Independent Director Sergio Criado

CFO

Jon Armentia

Corporate Manager Susana Guerrero

Legal Manager

Alec Emmott

Independent Director Miguel Pereda
Grupo Lar

Secretary

Non Member

Juan Gomez-Acebo Susana Guerrero

Vice-secretary Non Member Hernán San Pedro

Head of Investor Relations José Díaz Morales

Interim Internal Audit





Grupo Lar Snapshot

Family owned Company with more than 40-year of track record

+270 employees in 7 Countries

Long history of Real Estate of Residential, Shopping Centres and Office development

Gentalia, one of the foremost Shopping Centre Operators in Spain

A Real Estate Reference in Spain

- Stable Ownership & Governance
- 2 Strong Management Team
- 3 Geographical Diversification
- 4 Product Diversification
- 5 Reliable manager and Partner of third party funds
- 6 Strong Balance Sheet



Experience in all asset classes

Long track record of experience investing, developing and managing shopping centres, offices, logistics and residential buildings









39 shopping centres invested, developed or managed

Historic Investment Volume:

€1,509 Mn

GLA 972,626 sqm

9 office buildings developed and managed

>140,000 sqm

Madrid & BCN

10 Industrial Parks developed since 2003

Specializing in the concept of Industrial Park 10,000 residential units sold in the last 10 years

15,000 Units managed



Successful international experience

Retail co-investments – Joint Ventures with Tier 1 Investors

Whitehall





























Commitment and exclusivity







Grupo Lar now owns a 3.5% stake in Lar España, subject to a lock-up period

Contract Summary

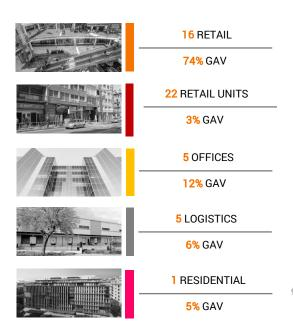
- Grupo Lar is contracted to exclusively provide Management services to LRE. Initial five-year contract
- The Manager is committed to exclusivity for commercial property investment opportunities in Spain In the Residential sector in Spain, Lar España has the right to co-invest with the Manager
- 3 Real Estate related activities and expertise provided by the Manager. Critical activities reside in Lar España

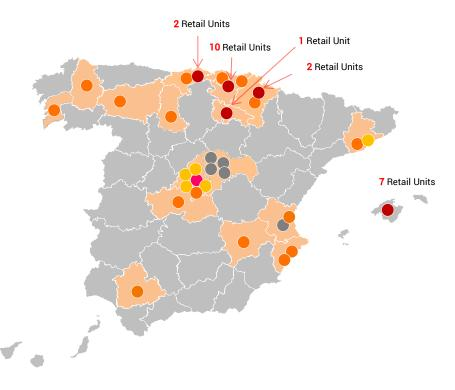




Portfolio distribution

Location by asset class







Retail portfolio largest assets: 59% GAV

El Rosal Anecblau Megapark Gran Vía Vigo Palmas Altas P. Marina As Termas P. Abadía LAR España largest assets represent **77%** of its retail GAV Dominant in its V V V V V V 111 catchment area % of High Quality 98% 100% 95% 89% 98% 99% 99% n.a. Tenants1 Value Added Occupancy Extension Tenant mix Tenant mix Occupancy Occupancy Development Reposition Reposition ■ Tenant mix Extension Reposition Extension Tenant mix Potential **EPRA NIY** 5.2% 5.9% 8.0%1 6.4% 5.9% 5.4% 6.4% $6.0\%^{7}$ Location Bilbao Vigo Seville **Alicante Coast** Ponferrada Great BCN Lugo Toledo Ownership 100% RP+FOC 100% 100% 100% 100% 100% 100% SC4 100% RP Asset Type **Retail Complex** Shopping Centre **Shopping Centre** Shopping Centre Shopping Centre Shopping Centre Retail Park GLA^2 100,000 sqm 63,576 sgm 41,462 sgm 40,158 sgm 51,022 sgm 28,598 sgm 35,127 sgm 37,114 sqm

€98.5 Mn

92.8%

3.8 Mn

216,000

€99.8 Mn

93.8%

5.5 Mn

200,000

€93.3 Mn

93.0%

5.5 Mn

1 Mn

€78.1 Mn

94.7%

3.8 Mn

250,000

€144.5 Mn

95.5%

7.2 Mn

482,100

€46 Mn

N.A.

N.A.

1.5 Mn

Occupancy Rate5

Catchment Area⁶

€190 Mn

94.0%

10 Mn

3 Mn

GAV³

Footfall



€63 1 Mn8

100%

6.0 Mn

300,000

Yield on Cost for Palmas Altas is based on an estimation by the company

^{2.} GLA of international retailers, franchises and retailers with multiple points of presence in Spain, as % of total GLA, excluding vacancies

As of 2016 Q2, Cushman & Wakefield and JLL. Gran Via de Vigo acquisition price.
 Excludes the Hypermarket

Based on EPRA standards

Catchment area may differ between assets depending on the amount of inhabitant living within a driving distance.

Net Initial Yield

Acquisition price

Retail portfolio mid assets: 18% GAV

LAR España mid assets represent

23% of its retail GAV



Vistahermosa

Albacenter



Sagunto

Las Huertas Other Retail Units



Dominant in its catchment area

✓ ✓ ✓

✓ ✓ ✓

✓ ✓ ✓

///

✓ ✓ ✓

 \checkmark \checkmark

% of High Quality
Tenants¹

100%

85%

80%

90%

70%

100%

Value Added Potential

OccupancyReposition

cy on

OccupancyTransformation

RetenantingRenovation

DominantDevelopment

RenovationOccupancy

Security

EPRA NIY

5.8%

5.3%

6.1%

Guipúzcoa

 $9.2\%^{1}$

6.2%

7.6%

Location Ownership

Asset Type GLA² GAV³

GAV³
Occupancy Rate⁵
Footfall
Catchment Area⁶

Alicante City 100% Retail Park

Retail Park 33,550 sqm €45.6 Mn 89.6% 4.4 Mn 466,000 Albacenter

100% 100%

Shopping Centre 27,890 sqm 10,127 sqm
€35.5 Mn €35.5 Mn
87.4% 97.5%⁴
4 Mn 4 Mn
402,837 91,351

Sagunto 100% tail Compl

Retail Complex 44,252 sqm €17.3 Mn N.A. N.A. 243,000 Palencia 100%

Shopping Centre 6,267 sqm €13.3 Mn 84.9% 5.5 Mn 200,000 100% Retail Units 44.970 sqm €87.1 Mn

> 100% N.A. N.A.



Yield on Cost for Vidanova Parc is based on an estimation by the company

GLA of international retailers, franchises and retailers with multiple points of presence in Spain, as % of total GLA, excluding vacancies
 As of 2016 Q2, Cushman & Wakefield and JLL. Gran VIa de Vigo acquisition price.

Txingudi Occupancy pro-forma is 97.5%. . Txingudi actual occupancy rate affected by current transition of tenants
 Based on EPRA standards

Catchment area may differ between assets depending on the amount of inhabitant living within a driving distance
 Other retail units include: Nuevo Alisal, Villavervde, Galaria and 22 retail units portfolio

Non Retail Assets Portfolio: LRE 25% GAV

	Non-Retail Assets		
	Offices	Logistics	Residential
Number of Assets	5	5	1
GLA (sqm)	50,634	161,841	9,453
Occupancy rate ² (%)	87.2% ¹	100%	n.a.
GAV (€ Mn)	171.0	76.5	65.8
GAV (€/sqm)	3,377	473	6,961
Passing Rent (€ Mn)	4.6	5.6	n.a.
EPRA NIY (%)	2.9% ¹	7.0%	n.a.
EPRA Topped-up NIY (%)	4.3% ¹	7.2%	n.a.

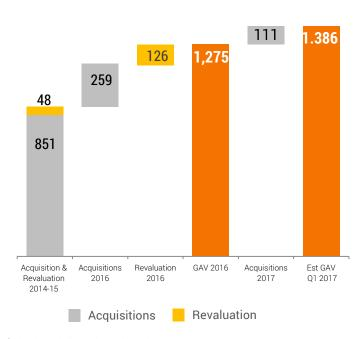
Marcelo Spínola's Occupancy rate is not included in total occupancy rate due to its lack of representativeness
 Based on EPRA standards



Valuation

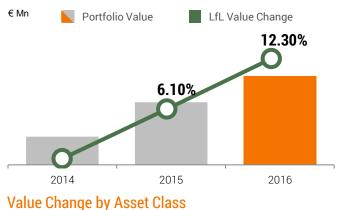
Valuation Bridge Since Acquisition

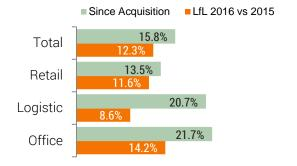
€ Mn



Market Value determined by JLL and C&W as of 31 December 2016.

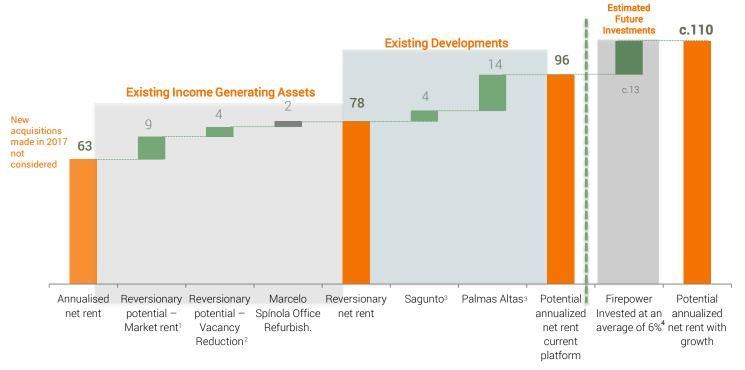
Portfolio Value evolution and LfL Change







Significant potential upside in rents from reversion potential and developments project – *For illustrative purposes* –



^{1.} Illustrative potential additional rent in 2015 calculated as the difference between the market net rent estimated by the Company's appraisal done by Cushman & JLL, as part of their valuation exercise and the annualized net rent obtained by the Company in 2016. Difference applied only to the current EPRA occupancy rate considering in the occupancy rate of the Company's properties as of 31 and 12 December 2014.

4. Estimated Rental Income assuming an average yield of assets acquired @ 6%



^{2.} Illustrative potential additional rent in 2016 calculated, assuming the full occupancy of the Company's properties. Full occupancy has been estimated by the Company's appraisers as part of their valuation exercise with respect to the vacant spaces in each of the Company's properties. Full occupancy has been estimated at 97% for 5 hopping Centres given structural valuacing portfolio.

^{3.} Potential rent that may be derived from certain of the Company's assets under development (Sagunto and Palmas Altas) based on the announced yield at the moment of their respective acquisition (9.2% and 8.0% respectively) as applied to the acquisition price and building capex for each asset



Well defined investment strategy



Asset Type

Shopping centres and retail parks



Asset Quality and Location Prime dominant assets in their catchment areas

Large properties for their catchment (30,000 – 100,000 sqm)

Located in high density population areas



Segment

Value added: Creating shopping experience destinations



Ownership

Ownership of 100% of each asset

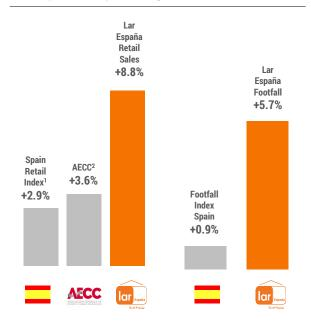
Target Return

Target levered¹ >12%



Outperforming the market

Lar España is outperforming the market



Top 5 tenants represent >30% retail rents



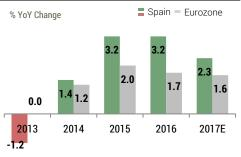


¹ INE. Spanish Retail Index

² AECC - Spanish Shopping Centres Association (Asociación Española de Centros y Parques Comerciales)

Good prospects of the Spanish Economy

Positive Outlook in GDP Growth

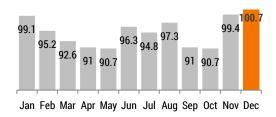


Source: IMF

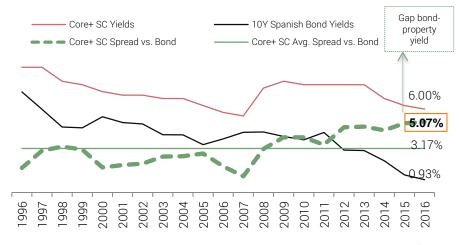
Consumer Confidence Index 2016

% MoM Change

Source: CIS



- ✓ Spanish economy has been surprising on the upside during the last years
- ✓ It is expected to continue outperforming the Eurozone
- Confidence of consumers keeps growing in line with income and stable earnings driven by strong employment creation
- No obvious correlation between bond and property yields
- ✓ Future Investment supported by largest Gap in recent history



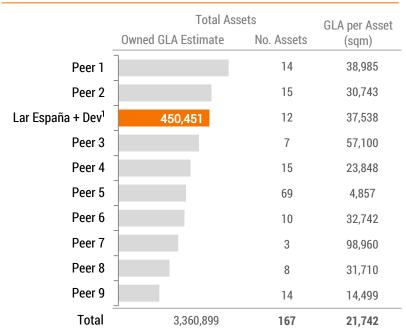


The value of a retail platform

470,000 sqm, 850 shops, c.52 Mn visitors, 13 cities

Retail Leaders in Spain	#1 Controlling Stake		
	#2 Investment Volumes		
	#3 GLA Acquired		
Portfolio Size gives us benefits in:	Synergies in procurement of services		
	Global Negotiations with tenants		
Present in most regions of the Spanish territory			
Millions of physical and digital customer contacts			
Attraction for the develo	pment of new		

Top 10 players own 167 shopping centres which represent c.25% of the total Spanish market



Source: AECC 2014, CBRE 2015 & Grupo Lar as of July 2016 (all reported figures are estimates)



Retail Approach



#3 Retail Player in Spain

Lar España targets to exploit revenue synergies of its growing retail portfolio

Tenants showing great interest in both our operating and under development assets

Outstanding Off-market deal-sourcing network

Benefits of staying away from Madrid and Barcelona

- Dominance ensures long term value and resilience to any future downturns
 - **Lower competition**: dominant assets often have no other competitor in the catchment area
 - Barriers to entry: capital values prevent newer and larger developments
 - **Greater impact of active management**: Creation of unique shopping experience destinations through repositioning especially impactful in those markets
- **Our operational track record** shows the attractiveness of this approach

Retail 10-Top tenants





Carrefour (





9% RETAIL RENTS

7% RETAIL RENTS

7% RETAIL RENTS

4% RETAIL BENTS

4% RETAIL RENTS

DECATHLON 3% RETAIL BENTS CORTEFIEL 3% RETAIL BENTS



HAM 2% RETAIL RENTS





Retail Portfolio Key Metrics



Number of units **850 + 250** (Dev)











Occupancy **93.7**%



Footfall **c.53 Mn**



Sales growth +8.8%

vs National index 2.9%



Lar España Digital

Market trends forecasted that individuals will shop increasingly by a combination of online and offline, versus a significant reduction of only online or only offline shopping

1st year Expectations



Customers

- New buying channel
- Better Brand experience
- Access to personalized promotions and new services
- Click & Collect Service and multiple delivery options



Retailers

- Better Customer Service and better CRO (Conversion Rate Optimization)
- Additional sales, cross-selling and opportunities through click & collect
- Improves stocks and operations control
- Access to more products and infinite aisle



Lar España

- Differentiation among its competitors
- Modern and updated perception. Digital transformation
- New income from the new channel
- Adds value to Lar España's properties



Shopping centre's sales growth



Online platform visitors



Progresses according to schedule







Implementation test period €3 Mn

Online platform sales volume

PHASE 1 MAY'16-SEP'16

Concept creation

PHASE 2 OCT'16

Public

communication

PHASE 3 OCT'16-DEC'16

Contracts signature

Implementation shopping centres

PHASE 4

2017

lar España
Real Estate

New sources of value – Retail Developments





Sagunto

c.60%

GLA signed and pre-signed

€4 Mn

Expected annual rental income

44,252 sqm

GLA

Palmas Altas

c.25%

Pre-agreement

€14 Mn

Expected annual rental income

100,000 sqm

Retail and family leisure space







Opportunistic approach to non retail assets



Core locations

- Focus on liquid markets
- Luxury residential in Madrid
- Offices in Madrid and Barcelona
- Logistics in main markets (Madrid, Valencia) as a good complement to retail

Focus on value add assets



- Off market acquisitions
- Management as a key element to generate value, leveraging on Grupo Lar's platform
- "Assets that few players could find and turnaround"

APPROACH

- Opportunistically target offices and logistic assets
- Assets to be rotated respecting SOCIMI status to fund further growth in retail and shareholder remuneration



Development

- Development with a moderate weight as a source of return
- Always on selective locations with a leading proposition

Asset Rotation



- Selective asset rotation
- Based on generated return, strategic importance (and the absence of economies of scale)



Offices



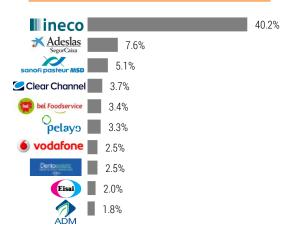
Strategy

Consolidated locations in Madrid and Barcelona

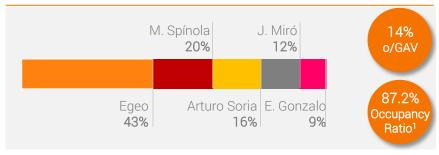
Good Connections/ Public Transports

Recurrent activity with selective rotation

10 Top-tenants by revenue generation



GAV Breakdown of Office assets



Location





Logistics



Strategy

Focus on logistic properties on a selective basis with low rents, low capital values and high yields

Location



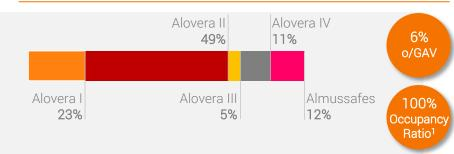








GAV Breakdown of Logistics assets



5-Top tenants by revenue generation - High quality tenant base





New sources of value: Residential





2018

Estimated delivery date



Construction works on schedule

The building has reached the 10th floor and the structure will be completed in April





High interest from national and international investors Price c.11,000€/sqm



Strong revaluation due to scarcity of new prime residential product in Madrid city centre

Existing healthy pipeline of clients in signing process for Q1 2017 onwards





FY2016 Highlights



2.2% Cost of Debt Net LTV⁴



ROA

ROE

33%



Solvency ratio

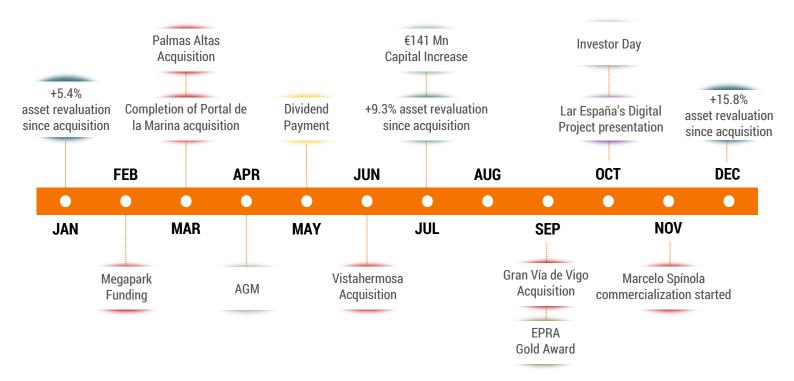
^{1.} Total GAV = Valuation of assets as of 31st December 2016

^{2.} EBT pre-performance fee 3. To be approved in the AGM

^{4.} Net LTV as of 31 December 2016

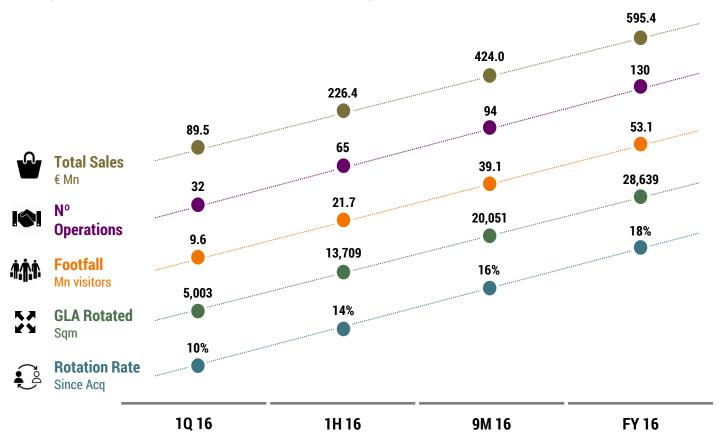
^{5.} Includes only operating assets generating rents at the end of December 2016

Major corporate milestones during 2016





Major operative milestones during 2016





FY2016 Operational and Financial Results

+69% vs 2015 €60.2 Mn Revenues +129.8 vs 2015 €117.0 Mn EBT1 Solid 2016 Results and Balance Sheet €25.9 Mn Adjusted EPRA Earnings +38.6% vs 2015 €830.4 Mn EPRA NAV +43.7% vs 2015 33% net LTV; €422 Mn Net Debt 2.2% cost of debt NOI Increase vs 2015 in Retail +4.7% LfL Footfall growth vs 0.9% of Average market +5.7% LfL 02 Lar España Value Add performance Retail Occupancy vs 2015, up to 93.7% +1.65 pp **Rotation Rate since Acquisition** 18%

O3 Stable and attractive shareholder remuneration

€30 Mn Dividend²
4.7% dividend yield³

Above guidance and Business Plan



€0.331 ps

Pre-performance fee

^{2.} To be approved in the AGM

^{3.} Dividend yield based on the market price as at 31st December 2016

Retail Operating Performance

01	#1 in ownership per shopping centre in Spain	#2 in GLA/average per shopping centre #3 in GLA in retail Spanish market		
02	+4.7% in NOI Increase vs 2015	Megapark (+7%, TOR:+85%), Albacenter (+16%; TOR: +311%), As Termas (+13%, TOR: +84%)		
03	-14% Discounts vs. 2015	Rosal (-56%), Megapark (-50%)		
04	Occupancy +0,8p.p vs 2015, up to 91,9%	Vistahermosa occupancy +12 p.p. since acquisition		
05	18% Rotation Rate since Acquisition	Rotation Rate since acquistions: Txingudi: 68%; As Termas: 16%; Vistahermosa: 10%		
06	+€53 MM Visitors up to December	Megapark peak in July 16: +13,75%		
07	+8.8% Sales Growth vs. 2015	Albacenter (Total sales +11%), Portal de la Marina (Total Sales +5%), AnecBlau (+5% LFL)		



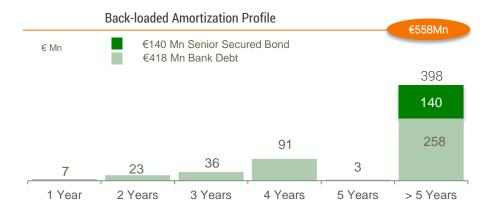
Offices and logistics Operating Performance

01	94.01% Offices and Logistics portfolio occupancy	1	Progressive vacancy reduction in office portfolio Ongoing negotiations in Arturo Soria to increase building occupancy to 98% after several floors refurbishment Maintaining 100% occupancy in logistics portfolio. Renovation of Factor5 contract in Alovera
02	Increasing commercial interest in offices portfolio		Increasing visits in Arturo Soria and Eloy Gonzalo Marcelo Spínola Tower works finalized and commercialization in process
03	+12.9% market revaluation vs. 2015		Market value increase driven by capex investment, yield compression and NOI management
04	Intensive capex investment €7.4 Mn in 2016		Marcelo Spínola total refurbishment in 2016 Conclusion of the basic refurbishment project in Eloy Gonzalo and works tender Embellishment of offices facades and improvement of hall entrances Improvements in logistics warehouses and study of global maintenance of the covers
05	Office assets focused in achieving Breeam Certification		Marcelo Spínola Breeam pre-calification: "Very Good" Eloy Gonzalo and Egeo in process to obtain Breeam certifications
06	Global NOI reaching €11.7 Mn		Offices and logistics NOI maximization even with refurbishment assets as Marcelo Spínola office building
07	Assets energy consumption optimization		Direct impact in tenant's cost reduction

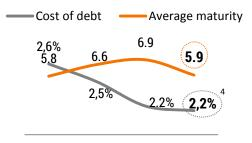
Debt Profile

Key Figures of the financing 1



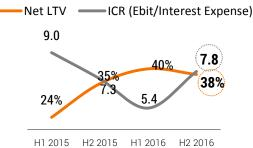






H1 2015 H2 2015 H1 2016 H2 2016

Stronger Financial solvency while optimizing Balance Sheet Structure





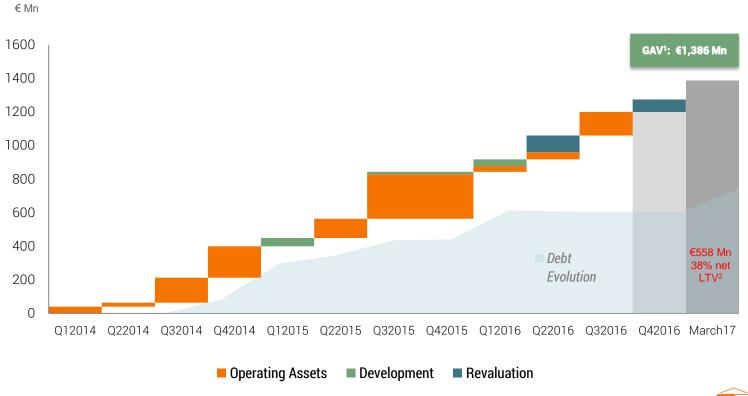
^{1.} All figures according to Last Reported Results on FY 2016

Net LTV calculated as at March 2017 taking into account new acquisitions in Q1 2017; Net LTV= Total Loans & Borrowings & Notes net of Cash
 Excluding any impact from negative interest rate

^{4.} Proforma Cost of debt with the incorporation of Gran Via de Vigo and Vistahermosa debt funding ocurred in Q12017

Disciplined and prudent debt evolution

Portfolio and Debt evolution since IPO





FY2016 P&L

Consolidated Income Statement (€ Millions)

	FY 2016			Chg (%) FY16/FY15	FY 2015		
	Recurring	Non-Recurring	Total		Recurring	Non-Recurring	Total
Rental Income	60.2	-	60.2		35.7	-	35.7
Other income	1.8	-	1.8		1.0	-	1.0
Property Operating Expenses	(10.0)	-	(10.0)		(5.5)	-	(5.5)
Base Fee	(6.4)	-	(6.4)		(3.9)	-	(3.9)
Property Operating Results	45.7	-	45.7	+66.6%	27.4	-	27.4
Corporate Expenses	(3.6)	(1.3)	(4.9)		(2.6)	(1.1)	(3.7)
Other results	-	2.9	2.9		-	2.3	2.3
EBITDA ¹	42.0	1.6	43.7	+67.9%	24.8	1.2	26.0
Changes in the Fair Value	87.8	-	87.8		26.0	-	26.0
EBIT ¹	129.9	1.6	131.5	+152.9%	50.8	1.2	52.0
Financial Result	(9.6)	(4.1)	(13.7)		(3.7)	-	(3.7)
Share in profit (loss) for the period of equity-accounted companies	(0.8)	-	(8.0)		2.6	-	2.6
EBT ¹	119.5	(2.5)	117.0		49.7	1.2	50.9
Income Tax	f		-	+140.4%		-	-
Profit for the Period (pre performance fee)	119.5	(2.5)	117.0	+129.8%	49.7	1.2	50.9
FFO (EBITDA – Financial Result) ¹	32.4	-	29.9		21.1	-	22.3
% FFO Annualized Yield /NAV	3.9%	-	3.6%		3.7%	-	3.8%
Performance fee			(25.6)				(7.4)
Profit for the Period (post performance fee)			91.4	+109.6%			43.6

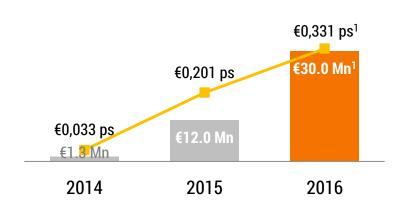




Dividends

Dividend: €30 Mn¹ 4.7% Dividend Yield²

€0.331 ps¹ – May 26th, 2017³



3rd dividend in 3 years

Dividend above guidance

Highest dividend yield in Spanish RE















Dividend to be approved in AGM

² Dividend yield calculated as at 31/12/2016

³ Dividend payment date subject to tentative date celebration of AGM on April 28th, 2017

Closing Remarks

- ✓ Attractive €30 Mn dividend supported by a Strong set of Results with an €117 Mn EBT
- ✓ Attractive portfolio of €1,386 Mn¹, out of which €1,256,5 Mn are rents generating assets that produce c.€70 Mn underpinned by the acquisitions of two excellent assets in Q1 2017
- ✓ Upside potential from acquisitions done at attractive capital values with potential for revaluation
- ✓ Upside from our value added approach including repositioning and selectively development to create unique shopping experience destinations
- ✓ A complementary opportunistic approach on logistics and office investments
- ✓ Proven recurrent access to off-market transactions
- ✓ Excellent progress in the development of Lagasca 99 and the Retail developments
- ✓ Digital 360° project aimed at linking and enhancing off line and on line retail platform

Investment Opportunity

Value is our DNA












Location	Acquisition Price
Ponferrada, León	EUR 87.5 Mn
GLA	Market Value (Dec 2016)
51,022 Sqm	EUR 99.8 Mn
Purchase Date	EPRA NIY
7 July 2015	5.9%
WAULT 2.7 years	Occupancy Rate ¹ 93.8%







Acquisition Price EUR 80.0 Mn
Market Value (Dec 2016) EUR 93.3 Mn
EPRA NIY 5.4%
Occupancy Rate ¹ 93.0%







22 RETAIL UNITS North of Spain + Balearic Islands

oski /city

Acquisition Price EUR 47.6 Mn
Market Value (Acq price) EUR 47.6 Mn
NIY 7.6%
Occupancy Rate 100%

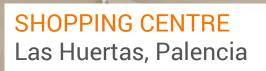












Location	Acquisition Price
Palencia	EUR 11.7 Mn
GLA	Market Value (Dec 2016)
6,267 Sqm	EUR 13.3 Mn
Purchase Date	EPRA NIY
24 March 2014	6.2%
WAULT 2.3 years	Occupancy Rate ¹ 84.9%





Location Santander	Acquisition Price EUR 17.0 Mn
GLA	Market Value (Dec 2016)
7,649 Sqm	EUR 18.3 Mn
Purchase Date	EPRA NIY
17 December 2014	6.2 %
WAULT	Occupancy Rate ¹
3.1 years	100.0%

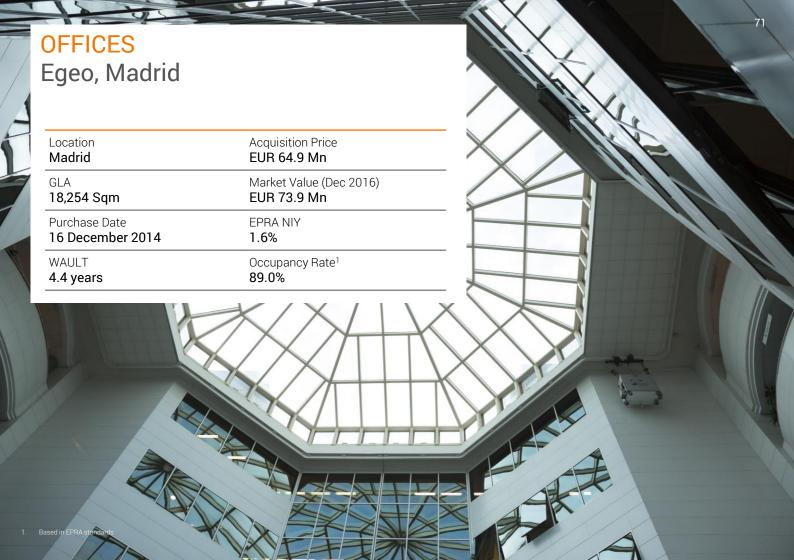
Media Markt
















Location Madrid	Acquisition Price EUR 24.2 Mn
GLA	Market Value (Dec 2016)
8,663 Sqm	EUR 27.2 Mn
Purchase Date	EPRA NIY
29 July 2014	4.8%
WAULT 2.3 years	Occupancy Rate ¹ 78.8%







Location Guadalajara	Acquisition Price EUR 32.1 Mn
GLA 83,952 Sqm	Market Value (Dec 2016) EUR 37.5 Mn
Purchase Date 13 October 2014	EPRA NIY 7.0%
WAULT 0.7 years	Occupancy Rate ¹ 100.0%



Location	Acquisition Price
Guadalajara	EUR 12.7 Mn
GLA	Market Value (Dec 2016)
35,196 Sqm	EUR 17.4 Mn
Purchase Date	EPRA NIY
7 October 2014	6.0%
WAULT 1.8 years	Occupancy Rate ¹ 100.0%











Disclaimer

This document has been prepared by Lar España Real Estate SOCIMI, S.A. (the "Company") for information purposes only and it is not a regulated information or information which has been subject to prior registration or control by the Spanish Securities Market Commission. This document neither is a prospectus nor implies a bid or recommendation for investment. This document includes summarised audited and non-audited information. The financial and operational information, as well as the data on the acquisitions which have been carried out, included in the presentation, correspond to the internal recordings and accounting of the Company. Such information may in the future be subject to audit, limited review or any other control by an auditor or an independent third party. Therefore, this information may be modified or amended in the future.

The information contained herein has been obtained from sources that the Company considers reliable, but the Company does not represent or warrant that the information is complete or accurate, in particular with respect to data provided by third parties (including certain information relating to the Company). Neither the Company or its legal advisors and representatives assure the completeness, impartiality or accuracy of the information or opinions included herein. In addition, they do not assume responsibilities of any kind, whether for misconduct or negligence, with regard to any damages or losses that may derive from the use of this document or its contents. The information contained in this document has not been subject to independent verification. This document includes forward-looking representations or statements on purposes, expectations or forecasts of the Company or its management up to the date of release of this document. Said forward-looking representations and statements or forecasts are mere value judgments of the Company and on ton imply undertakings of future performance. Additionally, they are subject to risks, uncertainties and other factors, which were unknown or not taken into account by the time this document was produced and released and which may cause such actual results, performance or achievements, to be materially different from those expressed or implied by these forward-looking statements. Moreover, these forward-looking statements are based on numerous assumptions (which are not stated in the presentation) regarding the Company's present and future business strategies and the environment in which the Company's present and future business strategies and the environment in which the Company's present and future business strategies and the environment in which the Company's present and future business strategies and the environment in which the Company's present and future business strategies and the environment in which the Company's present and future business strategies and the e

Under no circumstances the Company undertakes to update or release the review of the information included herein or provide additional information. Neither the Company nor any of its legal advisors or representatives assume any kind of responsibility for any possible deviations that may suffer the forward-looking estimates, forecasts or projections used herein.

THIS INFORMATION DOES NOT CONSTITUTE OR FORM PART OF ANY OFFER TO SELL OR ISSUE, OR INVITATION TO PURCHASE OR SUBSCRIBE FOR, OR ANY SOLICITATION OF ANY OFFER TO PURCHASE OR SUBSCRIBE FOR, ANY SECURITIES OF THE COMPANY, NOR SHALL THE FACT OF ITS DISTRIBUTION FORM THE BASIS OF, OR BE RELIED ON IN CONNECTION WITH, ANY CONTRACT OR INVESTMENT DECISION. THIS PRESENTATION SHOULD NOT BE CONSIDERED AS A RECOMMENDATION BY THE COMPANY, GRUPO LAR OR ANY OTHER PERSON THAT ANY PERSON SHOULD SUBSCRIBE FOR OR PURCHASE ANY SECURITIES OF THE COMPANY. PROSPECTIVE PURCHASERS OF SECURITIES OF THE COMPANY ARE REQUIRED TO MAKE THEIR OWN INDEPENDENT INVESTIGATION AND APPRAISAL.

The securities of the Company have not been and will not be registered under the U.S. Securities Act of 1933, as amended (the "U.S. Securities Act) or the laws of any state or other jurisdictions of the United States. Such securities may not be offered or sold in the United States except on a limited basis, if at all, to Qualified Institutional Buyers (as defined in Rule 144A under the US Securities Act) in reliance on an exemption from, or transaction not subject to, the registration requirements of the U.S. Securities Act. The securities of the Company have not been and will not be registered under the applicable securities laws of any state or jurisdiction of Australia, Canada, Japan or Switzerland and, subject to certain exceptions, may not be offered or sold within Australia, Canada, Japan or Switzerland or to or for the benefit of any national, resident or citizen of Australia, Canada, Japan or Switzerland.

The information contained herein does not purpose to be comprehensive or to contain all the information that a prospective purchaser of securities of the Company may desire or require in deciding whether or not to purchase such securities.

This document discloses neither the risks nor other material issues regarding an investment in the securities of the Company. The information included in this presentation is subject to, and should be read together with, all publicly available information. Any person acquiring securities of the Company shall do so on their own risk and judgment over the merits and suitability of the securities of the Company, after having received professional advice or of any other kind that may be needed or appropriate but not only on the grounds of this presentation. By delivering this presentation, the Company is not providing any advisory, purchase or sale recommendation, or any other instrument of negotiation over the securities or financial instruments of the Company. This document does not constitute an offer, bid or invitation to acquire or subscribe securities, in accordance with the provisions of article 35 of the consolidated text of the Spanish Securities Market Act approved by the Royal Legislative Decree 4/2015, of 23 October, and/or the Royal Decree 1310/2005, of 4 November and their implementing regulations. Furthermore, this document does not imply any purchase or sale bid or offer for the exchange of securities or a request for the vote or authorization in any other jurisdiction. The delivery of this document within other jurisdictions may be forbidden.

Recipients of this document or those persons receiving a copy thereof shall be responsible for being aware of, and complying with, such restrictions.

By accepting this document you are accepting the foregoing restrictions and warnings.

All the foregoing shall be taking into account by those persons or entities which have to take decisions or issue opinions relating to the securities issued by the Company. All such persons or entities are invited to consult all public documents and information of the Company registered within the Spanish Securities Market Commission.



Contact us



Corporate Presentation

www.larespana.com



in Lar España Real Estate SOCIMI

Real Estate

