

NATIONAL SECURITIES MARKET COMMISSION

In compliance with the reporting requirements under article 82 of Law 24/1988 of 28 July on the Securities Market, Lar España Real Estate SOCIMI, S.A. ("Lar España" or the "Company") hereby informs the National Securities Market Commission of the following

MATERIAL FACT

On 26 May 2015, the Company attaches a presentation for shareholders and investors with information of the business evolution and the assets acquired.

Madrid, 26 May 2015

Lar España Real Estate SOCIMI, S.A. Mr. José Luis del Valle Doblado, Chairman of the Board of Directors





Corporate Presentation Strategic and Financial Update

May, 2015

www.larespana.com



Disclaimer

- The information included in this presentation has been drafted by Lar España Real Estate SOCIMI, S.A. (the "Company") for informational use only. The information contained in this presentation does not purpose to be comprehensive or to contain all the information that a prospective purchaser of securities of the Company may desire or require in deciding whether or not to purchase such securities.
- No representation or warranty, express or implied, is given or will be given by or on behalf of the Company, Grupo Lar Inversiones Inmobiliarias (Grupo Lar) or their respective affiliates or agents, or any of such persons' directors, officers, employees or advisors or any other person as to the accuracy, completeness or fairness of the information or opinions contained in this document and any reliance you place on them will be at your sole risk. In addition, no responsibility, obligation or liability (whether direct or indirect, in contract, tort or otherwise) is or will be accepted by the Company. Grupo Lar, or any other person in relation to such information or opinions or any other matter in connection with this document or its contents or otherwise arising in connection therewith. Market data attributed to specific sources have not been independently verified. The information in this document, is orientative and therefore subject to change, is incomplete and has not been independently verified and will not be updated. The information in this document, including but not limited to forward looking statements, applies only as of the date of this document and is not intended to give any assurances as to future results. Certain statements in this document regarding the market and competitive position data are based on the internal analyses of the Company, which involves certain assumptions and estimates. These internal analyses have not been verified by any independent sources and there can be no assurance that the assumptions or estimates are accurate. Accordingly, undue reliance should not be placed on any of the industry, market or competitive position data contained in this presentation.
- This document and any copy of it is not for publication, release, disclosure or distribution, directly or indirectly, and may not be copied, forwarded, distributed or transmitted in or into any jurisdiction where to do so would be unlawful. The distribution of this document in other jurisdictions may also be restricted by law and persons into whose possession this document comes should inform themselves about and observe any such restrictions.
- You should expect that the Company will be a passive foreign investment company ("PFIC") for U.S. federal income tax purposes. Grupo Lar is not regulated as an alternative investment fund manager ("AIFM") within the meaning of Directive 2011/61/EU of the European Parliament and of the Council of 8 June 2011 on Alternative Investment Fund Managers ("AIFMD") as implemented in Spain. The Company may, however, constitute an alternative investment fund within the meaning of AIFMD ("AIF") under the implementing laws of other EEA jurisdictions.
- This presentation includes forward-looking statements. All statements other than those of historical fact included in this presentation, including, without limitation, those regarding our financial position, business strategy, estimated investments, priorities, targets, management plans and objectives of future operations are forward-looking statements. These forward-looking statements involve known and unknown risks, uncertainties and other factors, which may cause our actual results, performance or achievements, or industry results, to be materially different from those expressed or implied by these forward-looking statements. These forward-looking statements are based on numerous assumptions regarding our present and future business strategies and the environment in which we expect to operate in the future. There are many factors, most of them out of our control, such as the termination of our Investment Manager Agreement or adverse developments in the Spanish economy, which may cause our actual operations and results to substantially differ from those forward-looking statements included in this presentation. The opinions included in this presentation are referred to the situation as of the date of this presentation and may be amended without prior notice. We expressly waive any obligation or undertaking to distribute any updates of the forward-looking statements of this presentation, including events, conditions or circumstances being the base of such forward-looking statements or any other information or figure included in this presentation, unless it may be required by the applicable law. In reviewing this presentation, the recipient is agreeing to, and accepting, the foregoing restrictions and limitations.
- This presentation does not constitute or form part of any offer to sell or issue, or invitation to purchase or subscribe for, or any solicitation of any offer to purchase or subscribe for, any securities of the Company, nor shall the fact of its presentation form the basis of, or be relied on in connection with, any contract or investment decision. This presentation should not be considered as a recommendation by the Company or any of its advisers and/or agents that any person should subscribe for or purchase any securities of the Company. Prospective purchasers of securities of the Company are required to make their own independent investigation and appraisal.



Agenda

1 Overview of Lar España

2 Asset portfolio

3 Lar España – 2015 overview

Appendix



Introduction to Lar España

Lar España's aim is to generate high returns for its shareholders via its business strategy of owning, operating and renting its Real Estate portfolio (through Active Property Management), which is mainly focused on Commercial Property Assets in Spain

Strong Corporate Governance

- Independent Board of Directors (4 out of 5 members are independent)
- Highly regarded individuals with experience in Spain, listed markets, real estate and finance

Name Position Jose Luis Del Valle Chairman, Independent Alec Emmott Director, Independent Roger Cooke Director, Independent Pedro Luis Uriarte Director, Independent

Director, Non-Independent

Secretary (Non-Director)

Source CNMV

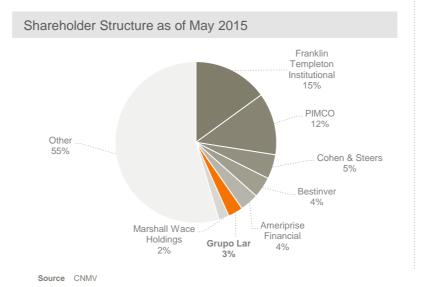
Miguel Pereda

Juan Gomez-Acebo

Board Structure

Overview

- First IPO of a Spanish REIT listed on the Spanish Stock Exchange
- Focused on creating both sustainable income and strong capital returns for shareholders



- Lar España went public in March 2014 (IPO gross proceeds of €400m) and opted for the SOCIMI tax regime (REIT regime)
- It is externally managed by Grupo Lar (family owned, Spanish private Real Estate developer, Investor and Asset Manager with a 40-year track record of international experience)
- Company's business strategy is to acquire real estate assets for rental purposes with high return potential consisting primarily of commercial property (mainly retail and office)



Lar España at a glance

Key figures as of May 2015

Market cap¹

€426m

Total acquisitions

€526m

Passing net rent^{2,3}

€31.5m

Occupancy rate

94.1%

GLA owned

296,572 sqm

WAULT

3.0 years

LTV⁴

44%

Gross yield⁵

7.6%

Flagship assets

Shopping centres



Retail units



Offices





¹ Share price of €10.64 as of May 19,2015; ² Passing rent calculated as the annualised last passing rent before the acquisition on the purchase of the assets; ³ Gross passing rent of €35.5m (gross margin of 88.7%); ⁴LTV calculated as gross debt over total assets value (i.e. not taking into account ~€90mm of current liquidity, expected to be invested in the short term); ⁵ Gross yield calculated as the annualised last gross passing rent over the acquisition purchase price.



14 months after the IPO, well ahead of our target

Investment of total initial proceeds levered @ 50% LTV (€780m) by 18-24 months



- 100% equity already deployed in 14 months
- Debt expected to be deployed before Q3 2015

In the region of a 50% target leverage



- 44% LTV
- ~ €90m of liquidity available

Investment at high yields



- 6.5% in retail (on market adjusted low rents and high vacancies)
- 5.8% in offices
- 10.0% in logistics

Established network to source off-market deals



 60% of transactions (by value) have been executed through off-market deals

Strong cash flow and dividend growth



Paid €0.033 dividends per share over first fiscal year

Focus on an attractive dividend distribution policy

Focus on prime/good secondary real estate products in need of asset management



~€43m of capex on the current portfolio expected to be deployed in the coming years

Repositioning of 3 assets (2 office buildings and 1 shopping center)

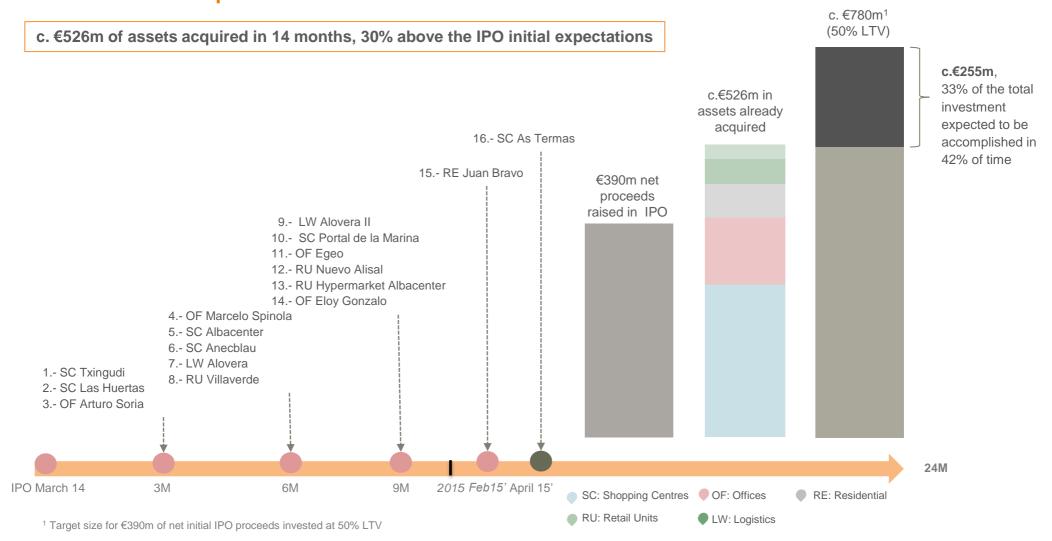
Identification of a strong pipeline

-€718m of pipeline identified, out of which ~€147m are under exclusivity (with additional ~€40m of capex requirements), ~€172m are under due diligence and ~€399m of pipeline under negotiation

Lar España has delivered results on the initiatives announced at IPO



Investment executed ahead of expectations at IPO, >70% completed and 100% expected to be executed over Q3 2015





Lar España is committed to a value-added strategy

- · Clear strategy driving asset allocation
- Focus on assets with value creation potential beyond macro cycle
- · Specialist approach to asset management

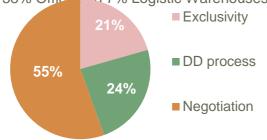
	Asset Class		Investment and Asset Management strategy	Location
	ercial	Retail Shopping Centres and Retail Parks with a confirmed catchment area expected to be consolidated through an improved tenant mix or with upside potential for repositioning, extension and development Intense asset management through vacancy reduction, increase in turnover rents and mall income as well as a reduction of non-recoverables		Locations with limited density and higher GDP per capita than average, throughout Spain
c.80%	Core Commercial	Office	 Value-creation based on intensive property management: Increase on NOI through vacancy reduction, lease contracts restructuring and reduction on non recoverables Repositioning and improving quality: capex investments Targeted refurbishment or development Selective rotation strategy: hold office assets to put them into value (repositioning) and increase its rents ahead of selling them 	Madrid & Barcelona Core locations with limited vacancy, historical low rents and good public transportation
Other Commercial		Commercial	 Other Commercial asset classes on a selective basis: combination of low rents, high yields and low price per sqm 	Madrid, Barcelona, Valencia areas with very good access
Up to 20% Residential		sidential	 Focus on first homes only New developments in niche markets without zoning risk, limited supply and clear demand (lack of new development) 	Madrid and other big cities on a very selective basis



Lar España has a robust acquisition pipeline to meet its portfolio targets

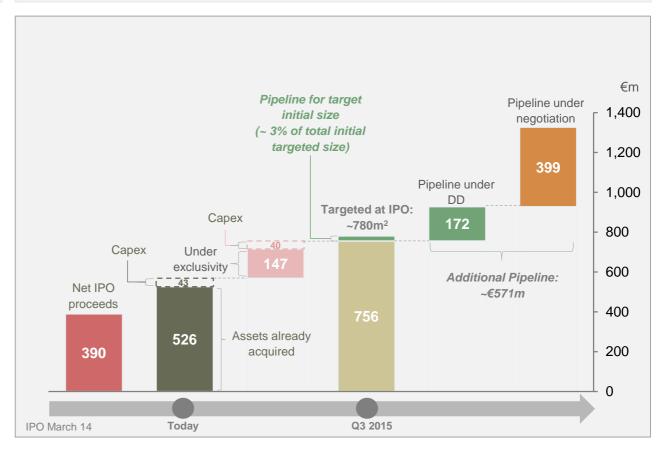
Key highlights

- c.€147m of assets Under Exclusivity
 - >7% of Net Initial Yield (estimated)
 on cost of the pipeline under
 Exclusivity
- Expected additional capex needs related to current portfolio of ~€43m
- Assets under exclusivity are expected to require additional ~€40m capex – mostly for development purposes
- Total pipeline breakdown is 55% Retail,
 38% Office and 7% Logistic Warehouses



Total Pipeline size¹: ~€718mm

Illustrative pipeline targeted by Lar España



¹ Pipeline size excluding potential capex requirement (€43m on current portfolio and €40m on assets under exclusivity); ² €390m of net initial IPO proceeds invested at 50% LTV



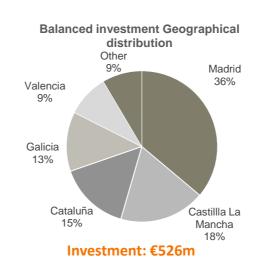
Lar España has consolidated a stable rent generating and value-added portfolio

All figures stated at the acquisition date

Asset Class	Units	Price	Gross Lettable Area	W.A.U.L.T	Avg. Rent/sqm	Avg. Initial Occupancy	Avg. Gross Initial Yield	Avg. Net Initial Yield	Annualised Net Rent Generation
Retail	9	€300.0m	135.7k sqm	3.5	14.2€	92%	7.6%	6.5%	c.€20.0m
Offices	4	€120.8m	41.7k sqm	2.2	14.2€	94.7%1	6.5%	5.8%	c.€7.0m
Logistics	2	€44.9m	119.1k sqm	1.6	3.4€	100%	10.8%	10.0%	c.€4.5m
Residential	1	€60m	n/a	n/a	n/a	n/a	n/a	n/a	n/a
Total	16	€525.7m	296.6k sqm	3.0	13.2€	94.1%	7.6% ⁽²⁾	6.7% ⁽³⁾	c.€31.5m



Investment: €526m





Mostly off-market acquisitions

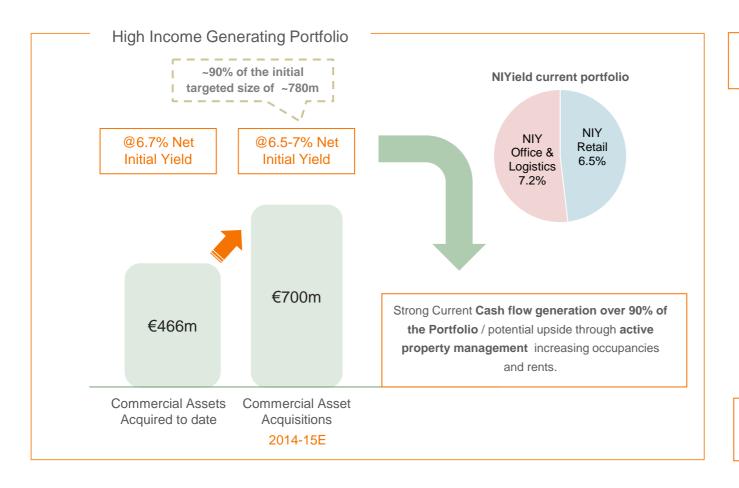
¹ Marcelo Espinola has been excluded from calculation due to total refurbishment.

²7.6% is the NIY on cost of rent generating assets. Thus, €60m investment for a residential development is not included in its calculation.

³ 6.7% is the NIY on cost of rent generating assets. Thus, €60m investment for a residential development is not included in its calculation.



Focus on value creation through a consolidated high entry yield portfolio with ample room for asset improvement



Selective acquisition of assets 16 Assets / 15 Acquisitions High Cash flow Generating Assets Short/Med. term Property Management Strategy to create value Development of one of the best residential plots in Spain Development of one of the best residential plots in Spain

Expected / focus on strong dividend growth

+ Value Creation

for the Shareholder

Strong Management Team





Miguel Pereda Managing Director at Grupo Lar Board Member of LRF



- Co-CEO of Grupo Lar since 2007.
- CEO of Grupo Lar Grosvenor for six years.
- Over 25 years of experience in real estate sectors.
- Degree in Business Administration at Universidad Complutense. MBA from IF and Masters from IMD.

Real Estate Manager Luis Pereda Executive Chairman



REAL ESTATE TEAM

LAR ESPAÑA MANAGEMENT TEAM

JON ARMENTIA



- Financial Director of Grupo Lar for Spain and Portugal since 2006. covering office, industrial. residential and second home area. Launched Lar Perú in 2012

SERGIO CRIADO

CFO

- Over 14 years of experience in financial and real estate sectors.
- Degree in Business Administration at UAH.
- MBA from IFB.

Corporate Manager



- Financial Director of Grupo Lar since 2006, covering retail properties area.
- Over 12 years of experience in audit. financial and real estate sectors. Worked in Deloitte for 4 years.
- Degree in Business Administration at Universidad de Navarra.

SUSANA **GUERRERO** Legal Manager



- Joined Lar España in Nov. 2014. Worked as
- M&A and Corporate lawver at Uría Menéndez for 10 years.
- Degree in Law at Universidad Complutense. LLM in business law from I.E.

JORGE PEREZ DE LEZA Europe



- Managing Director of Residential Product Europe since 2005.
- Consultant for more than five years at **Boston Consulting** Group.
- Over nine years of experience in the sector.
- Degree in Engineering at ICAI. MBA from Harvard University.

MIGUEL ÁNGEL GONZÁLEZ Residential





GRUPO LAR

- Development Director at ING Real Estate.
- Project Management Director at Grupo Riofisa.
- Over 20 years of experience in Real Estate Development sector.
- Degree in Civil Engineering at UPM. MBA from IE.

JOSE MANUEL LLOVET Retail

15 people



- Capital Markets Director at JLL.
- Investment Manager Director at Unibail Rodamco in Spain.
- Over 25 years of experience in real estate sector.
- Degree in Economics at CUNEF.

ARTURO PERALES Offices



- Head of Office Agency at Atis Real.
- · Director of Office Development at Lar Grosvenor.
- Director of Asset Management at two prominent Family Offices.
- Over 19 years of experience in real estate sector. focused on offices.

SONSOLES CANTERO Managing Director

GENTALIA



- · Over 28 years of experience in the real estate sector. 12 of which in Gentalia.
- Specialises in shopping centres. Has worked on over 100 shopping centres and outlets in Spain and Portugal.
- · Degree in Mining Engineering and MBA.

Note: Grupo Lar's Corporate Service team has 10 employees



Positive financial results

P&L (€'000s)		
€ '000Ss	2014A	1Q 2015
Revenues	8,606	6,471
Other income	217	130
Personnel costs	(108)	(93)
Other expenses	(6,789)	(2,541)
Results from operating activities (EBITDA)	1,926	3,967
Financial Income	2,391	198
Financial Expenses	(519)	(824)
Share in profit (loss) of equity-accounted companies	(342)	477
Profit from continuing operations	3,456	3,818
Income Tax	-	-
Net Profit	3,456	3,818

Balance Sheet (€'000s)						
Assets	31/12/2014	31/03/2015	Liabilities and Equity	31/12/2014	31/03/2015	
Investment properties	357,994	358,250	Share capital	80,060	80,060	
			Share premium	320,000	320,000	
Equity-accounted investees	18,087	20,214	Other reserves	-9,185	-5,642	
Non-current financial assets	3,841	53,641	Retained earnings	3,456	3,818	
			Treasury shares	-4,838	-3,615	
Total Non-Current Assets	379,922	432,105	Total Equity	389,493	394,621	
Inventories	2,843	2,843	Bonds and marketable sec.	-	138,098	
Trade and other receivables	1,970	1,694	Loans and borrowings	37,666	57,514	
Trade and other receivables	1,970	1,094	Other non-current liabilities	5,143	5,454	
Other current financial assets	32,032	6,995	Total Non-Current Liabilities	42,809	201,066	
Other current assets	136	6,441	Bonds and marketable sec.	-	445	
Other current assets	100	0,441	Loans and borrowings	156	5,155	
Cash & cash equivalents	20,252	157,474	Trade and other payables	4,679	4,600	
Total Current Assets	57,233	175,447	Other current liabilities	18	1,665	
10141 041101117100010	01,200	,	Total Current Liabilities	4,853	11,865	
Total Assets	437,155	607,552	Total Equity and Liabilities	437,155	607,552	



Agenda

1 Overview of Lar España

2 Asset portfolio

3 Lar España – 2015 overview

Appendix



Porfolio Overview

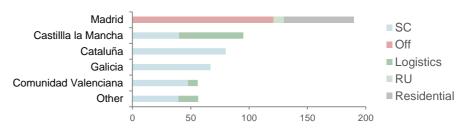
Location by asset class





Breakdown of assets by Geography, €m

15



Juan Bravo / Claudio Coello

España Heal Febate

Value creation performed by Lar España

Strong asset management capabilities



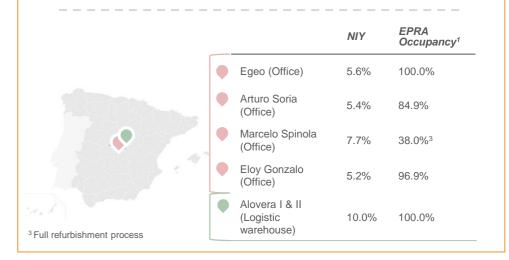
Total Sales Occupancy since Footfall since Business Evolution 1Q15/1Q14 acquisition acquisition since acquisition

- ✓ €5.5m Capex expected over 2015 Added Value Strategy
- √ 7.6% Average Gross Initial Yield
- √ 6.5% of Net Initial Yield & more than €20m of Net Rental Income per year
- ✓ Resistant to the Business Cycle / Sustainable income stream supported by a strong tenant lineup. Maintainable Occupancy Cost Ratio

		NIY	EPRA Occupancy¹
	L'Anec Blau	6.1%	96.4%
	Portal de la Marina	6.6%	90.2%
	Albacenter	7.0%	90.5%2
00,4	Txingudi	6.7%	94.9%
	Las Huertas	6.9%	83.4%
14. 2	As Termas	6.2%	91.5%
Based on December 2014 third party appraisal	Alisal	6.8%	100.0%
report; ² 88.7% excluding rents guaranteed	Villaverde	7.5%	100.0%

... as well as in the Office/Logistics segment

- √ +0.5p.p. occupancy on Q1 2015 vs. acquisition
- ✓ Expected Capex: €19m Added Value Strategy
- ✓ Active Management Strategy in Office Assets
- ✓ Repositioning / Full Refurbishment of Marcelo Espinola (€9.4m in capex)
- Office: 6.5% of Gross Initial Yield / 5.8% of Net Initial Yield. ~ €7m of Net rental income
 - √ Potential to improve rents in medium term (2-3 years)
- Logistic Warehouse: 10.8% of Gross Initial Yield / 10.0% of Net Initial Yield. ~€4.5m of Net Rental Income
 - √ Adaptive warehouses with a combination of attractive price and rent/sqm and prime logistic locations



Detailed Portfolio Overview

Shopping Centres

Anecblau



Location:	Barcelona
GLA:	28,863 sqm
Occupancy (%):	96.4% ¹
Net yield on cost (%):	6.1%
Monthly Rent (€/sqm)	16.9€

Albacenter



Location:	Albacete
GLA:	27,974 sqm
Occupancy (%):	90.5 % ¹
Yield on cost (%):	7.0%
Monthly Rent (€/sqm)	9.63€

¹ Based on December 2014 appraisal report;

As Termas



Location:	Lugo
GLA:	33,151 sqm
Occupancy (%):	91.5 % ¹
Net yield on cost (%):	6.2%
Monthly Rent (€/sqm)	12.4€

Txingudi



Location:	Guipúzcoa
GLA:	9,920 sqm
Occupancy (%):	94.9 % ¹
Net yield on cost (%):	6.7%
Monthly Rent (€/sqm)	18.8€

P. De la Marina

Corporate presentation – Asset Portolio



Location:	Alicante
GLA:	30,007 sqm ¹
Occupancy (%):	90.2% ¹
Net yield on cost (%):	6.6%
Monthly Rent (€/sqm)	17.6€

¹ LRE has acquired 58.78% of the Company.

Las Huertas



Location:	Palencia
GLA:	6,108 sqm
Occupancy (%):	83.4% ¹
Net yield on cost (%):	6.9%
Monthly Rent (€/sqm)	15.8€

Detailed Portfolio Overview (cont'd)

Retail

Nuevo Alisal



Asset Characteristics

Date of Opening:	2010
Location:	Santander
GLA:	7,648 sqm
Acquisition price:	EUR 17.0 m
Price per sqm:	2,223 €/ sqm
No. Tenants:	Multi-tenant
KPI (Initial)	
Occupancy (%):	100.0%1
Net yield on cost (%):	6.8%
Monthly Rent (€/sqm)	13.6€

¹ Based on December 2014 appraisal report;

Villaverde



Asset Characteristics

Date of Opening:	2002
Location:	Madrid
GLA:	4,391 sqm
Acquisition price:	EUR 9.1 m
Price per sqm:	2,072 €/sqm
No. Tenants:	Single-tenant
KPI (Initial)	
Occupancy (%):	100.0%1
Net yield on cost (%):	7.5%
Monthly Rent (€/sqm)	14.8€



Detailed Portfolio Overview (cont'd)

Office

Egeo



Location:	Madrid
GLA:	18,254 sqm
Acquisition price:	EUR 64.9 m
Price per sqm.:	3,555 €/sqm
No. Tenants:	Multi-tenant

KPI's (Initial)

Asset Characteristics

Occupancy (%):	100.0 % ¹
Net yield on cost (%):	5.6%
Monthly Rent (€/sam)	15.9€

¹ Based on December 2014 appraisal report;

Arturo Soria



Asset Characteristics

Location:	Madrid
GLA:	8,663 sqm
Acquisition price:	EUR 24.2 m
Price per sqm.:	2,793 €/sqm
No. Tenants:	Multi-tenant

KPI's (Initial)

Occupancy (%):	84.9 % ¹
Net yield on cost (%):	5.4%
Monthly Rent (€/sqm)	15.6€

Marcelo Spinola



Asset Characteristics

Location:	Madrid
GLA:	8,584 sqm
Acquisition price:	EUR 19.0 m
Price per sqm.:	2,213 €/sqm
No. Tenants:	Multi-tenant

KPI's (Initial)

• • •	
Occupancy (%):	38.0%2
Net yield on cost (%):	7.7%3
Monthly Rent (€/sqm)	13.9€

Eloy Gonzalo



Asset Characteristics

Location:	Madrid
GLA:	6,231 sqm
Acquisition price:	EUR 12.8 m
Price per sqm.:	2,043 €/sqm
No. Tenants:	Multi-tenant

KPI's (Initial)

()	
Occupancy (%):	96.9 % ¹
Net yield on cost (%):	5.2%
Monthly Rent (€/sqm)	7.9€

² Occupancy affected by Total refurbishment of the building.

³ With an estimated Occupancy of 95% after total refurbishment in 2015.

Detailed Portfolio Overview (cont'd)

Logistics and residential



Asset Characteristics

Asset Type:	Residential
Date of Construction:	2015-2017
Location:	Madrid
GLA	31,521 sqm ¹
Acquisition price:	EUR 60 m ²

 $^{^{\}rm 1}$ 26,203 sqm for development in Juan Bravo 3 and 5,318 sqm corresponds to the Claudio Coello building.

Alovera I & Alovera II



Asset Characteristics

Asset Type:	Logistics W.
Location:	Guadalajara
GLA:	119,147 sqm
Acquisition price:	EUR 44,85 m
Price per sqm:	376,42 €/sqm
No. Tenants:	Multi-tenant
KPI's (Initial)	
Occupancy (%):	100.0%
Yield on cost (%):	10%
Monthly Rent (€/sqm)	3.4€

² Corresponds to the 50% of the JV with PIMCO



Agenda

1 Overview of Lar España

2 Lar España's portfolio 1-year post IPO

3 Lar España – 2015 overview

Appendix



What to expect from 2015

~780m in assets acquisition expected to be completed over Q3 2015

LTV around 50% and dynamic review in light of economic conditions

Capital increase¹ a possibility in line with attractive capital deployment opportunities

Active Management Strategy fully in place on every asset acquired

Consolidated portfolio with a substantial rental income

Focus on an attractive dividend distribution policy

¹ Under the general shareholders meeting's authorisations



Priorities 2015

Retail

Asset Management



Target of +5-7% Increase of **Sales** and **96% Occupancy** rate for the end of 2015. Aggressive letting plan for **50 new leases**



Full control of the shopping centres through acquisition of co-owners premises



Increase of effective rents due to property outgoings reduction strategy

Capex & Repositioning



Refurbishment of Las Huertas Shopping Centre during 2015

Acquisitions



Target of €200m / Strong pipeline. Proven access to off-market situations

Office & Logistics

Asset Management



Tenant policies: Unifying and simplifying contracts

- Optimize cost pass-through to tenants



Occupancies: Raising occupancy rates in Arturo Soria



Rents: increasing rents according to market conditions

Capex



€6.7m Full Refurbishment in Marcelo Espinola and selective Capex for Eloy Gonzalo, Arturo Soria and Egeo



€0.81m in Logistic Warehouses

Repositioning



Marcelo Espinola, Eloy Gonzalo: expecting incremental rents

Residential

Done

- Demand Test and Waiting List
- Appointment of the Sales coordinator

Capex



Estimated 2015-2017: €11m-€14m



Delivery of first houses from 2H 2017

Action Plan

- Main sales agent agreement/Marketing Plan
- Presales launching / Definitive project design



Start construction 4Q 2015

Agenda

1 Overview of Lar España

2 Lar España's portfolio 1-year post IPO

3 Lar España – 2015 overview

Appendix





ar A Unique Real Estate Manager

Grupo Lar, our investment manager, is a seasoned, **family owned**, Spanish private Real Estate developer, Investor and Asset Manager with a **40-year track record** of **international** experience, **Joint Ventures** with **Tier 1 Investors** and long term relationships with **Financial Institutions**

Expertise in Retail, Office and Residential

- Retail: extensive track record developing, investing and managing Retail assets:
 - owns 66% of **Gentalia**, one of the largest Shopping Centre developers and managers in Spain (52 units and 1.3 million sqm GLA)
 - Grupo Lar has made JV with top-tier investors in Retail
- Office: large experience; developed and managed 9 unique properties for corporate headquarters in Madrid and Barcelona
- Residential:
 - +10,000 dwellings sold during the last ten years
 - by the end of 2013 Grupo Lar had acquired and managed 1,700 dwellings from Sareb in partnership with Fortress

Long term successful Joint Ventures

- Grupo Lar has successfully partnered with Real Estate funds from the most highly regarded international institutions
- E.g. 50-50% JV With Grosvenor, from 2000 to 2008, to develop, invest and manage Office, Shopping and Business Centres in Spain







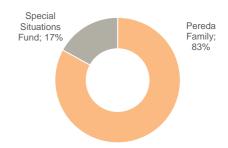


THE BAUPOST GROUP®

Reputation & Reliable Manager

- Grupo Lar, whose consolidated position in the market enables access to untapped opportunities
- Commitment of Grupo Lar: holds a 3% stake in Lar España, subject to a 3 year lock-up period since March 2014
- Independent and high quality board 4 highly regarded independent directors (4 out of 10)

Grupo Lar Ownership





Alignment of interests







Total Exclusivity

- The Manager is committed to total exclusivity for commercial investment opportunities in Spain
- In the Residential sector, Lar España has the right to coinvest with the Manager
- International standards of Governance and Code of Conduct

Structure and Incentives

- Critical activities are carried out in-house:
 - ✓ CFO
 - √ Corporate Manager
 - √ Legal Manager
- Real Estate related activities and expertise provided by the Manager
- Management fees:
 - √ 1.25% per annum of NAV
 - √ 3 year lock-up (since) March 2014) for the shares to be received as performance fees

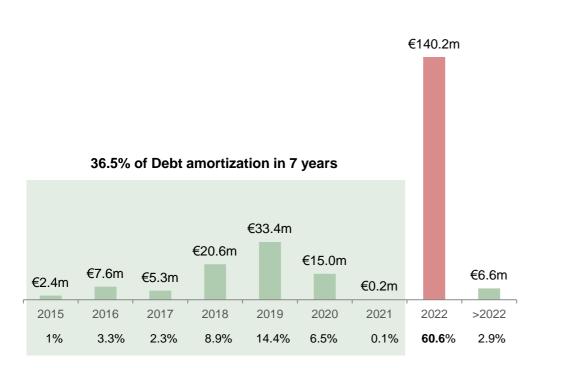
Management Commitment

- Grupo Lar owns a 3% stake in Lar España, subject to a 3 year lock-up period (since March 2014)
- Miguel Pereda, family owner member and Grupo Lar co-CEO is the key figurehead from a Real Estate point of view
- Grupo Lar is contracted to exclusively provide Management to LRE
- Initial 5-year management contract (since March 2014)

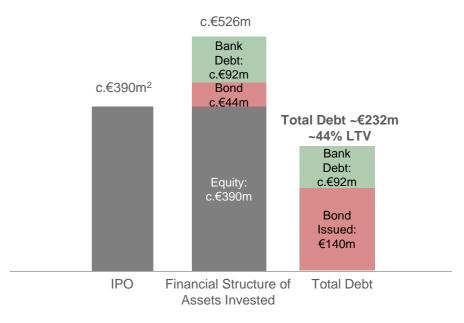


Lar España has a flexible Balance Sheet structure which provides visibility and stability to the valued added-strategy / Cost of Debt < Euribor + 2.6%

Complete alignment of Debt Profile with the value-added strategy



~44% LTV and ~€90m1 of available liquidity as of April 2015



¹ Cash Flow from Operations not Included

² Net Initial Proceeds from the IPO

Appendix-Portfolio Description



Shopping Centre Anecblau, Barcelona

Asset Characteristics

Asset Name:	Anecblau
Asset Type:	Shopping Centre
Date of Opening:	2006
Location:	Barcelona
GLA:	28,863 sqm
Acquisition price:	EUR 80.0 m
Price per sqm:	2,772 €/sqm
No. Tenants:	Multi-tenant
Building Capex	
Capex committed:	€0.6m
KPI's (Initial)	
Occupancy (%):	96.4% ¹



Location & Profile

- · Located in Castelldefells, in the South-West of Greater Barcelona, next to the busiest highway in the area.
- 18 km to the South-West of Barcelona and 9 km from El Prat International Airport.
- Strong draw combination of fixed residential population and tourism.
- Primary catchment area: 140,000 within 0-10 minutes.



Investment Rationale

- Medium size dominant shopping centre in its catchment area.
- · Excellent tenants such as Mango, Zara Group, H&M and Mercadona Supermarket (Leading distribution company in Spain).
- Requires intense asset management to improve the retail offering, reconversion of external no- let areas and to take advantage of the special Sunday trading authorisation.
- Footfall 2013: 4.7 Mn visitors.

Net yield on cost (%):

Monthly Rent (€/sqm)

6.1%

€16.9

¹ Based on December 2014 appraisal report;



Shopping Centre

As Termas, Lugo

Asset Characteristics

Asset Name:	As Termas
Asset Type:	Shopping Centre
Date of Opening:	2005
Location:	Lugo
GLA:	33,151 sqm
Acquisition price:	EUR 67.0 m
Price per sqm:	2,021 €/sqm
No. Tenants:	Multi-tenant
Building Capex	
Capex Committed:	€1.0m
KPI's (Initial)	
Occupancy (%):	91.5%
Net yield on cost (%):	6.2%
Monthly Rent (€/sqm)	€12.4





- As Termas is located on the northern outskirts of Lugo, a secondary city in a province of 350,000 inhabitants in the North West of Spain. It is the dominant centre in the area, with an extensive primary catchment area (over 200,000 people).
- As Termas is highly visible and easily accessible from the N-VI, N-640 and A-6 motorways.
- Average annual footfall of 3.45 million visitors between 2007 and 2013.
- 2,200 parking spaces.





- Large dominant shopping centre in its catchment area with top tier mass market operators, such as H&M,
 Media Markt, C&A, Sfera or Cortefiel, all of them are the only stores of their kind in the entire province.
- Catchment area's average retail spend is 13% above the Spanish average. Unemployment is the lowest of the four Galician provinces.
- Potential to increase occupancy via improvement of the retail offer.



Shopping Centre

Portal de la Marina, Alicante

Asset Characteristics

Asset Name:	P. De la Marina
Asset Type:	Shopping Centre
Date of Opening:	2008
Location:	Alicante
GLA:	30,007 ¹ sqm
Acquisition price:	EUR 47.6 m
Price per sqm:	2,699 €/sqm
No. Tenants:	Multi-tenant
Building Capex	
Capex committed:	€0.0m
KPI's (Initial)	
Occupancy (%):	90.2% ²
Net yield on cost (%):	6.6%
Monthly Rent (€/sqm)	€17.6



Location & Profile

- 100 Km South of Valencia beside the AP-7 Motorway.
- · Catchment area: 216,000 Inhabitants.
- Main Tenants: Kiabi, Mango.
- Footfall 2013: c. 3.5m shoppers.





- Already managed by Grupo Lar, this is a dominant shopping centre in its catchment area - high population and tourist area.
- Attractive opportunity to improve cash-flow by generating an alternative marketing mix with the anchor tenants.
- Excellent tenant line-up and upside potential through active asset management.

¹ LRE has acquired 58.78% of the Company.

² Based on December 2014 appraisal report;



Shopping Centre

Albacenter, Albacete

Asset Characteristics

Asset Name:	Albacenter
Asset Type:	Shopping Centre
Date of Opening:	1996
Location:	Albacete
GLA:	27,974 sqm
Acquisition price:	EUR 39.9 m
Price per sqm:	1,426.3 €/sqm
No. Tenants:	Multi-tenant

Building Capex

0 1	
Capex committed:	€2.2m
KPI's (Initial)	
Occupancy (%):	90.5 % ¹
Yield on cost (%):	7.0%
Monthly Rent (€/sqm)	9.63€



Location & Profile

- Located in Albacete, the largest city in Castilla La Mancha, with a provincial population of 402,837 inhabitants and municipal population of 172,472.
- Urban shopping centre with outstanding access from the city and regional main roads.
- Albacete's dominant shopping centre, providing main mass market fashion operators and anchored by an Eroski hypermarket.
- Parking: 75 spaces over two levels.
- · Main Tenants: Eroski, Primark, Orchestra.
- · Footfall: 4m visitors.



- Asset management: Improve commercial attractiveness.
- Acquired in two phases: first the Shopping Centre and second, the hypermarket plus two retail warehouses.
 Strategic acquisition for the full control of Albacenter shopping centre.
- Medium size dominant shopping centre in its catchment area
 with top tier mass market fashion operators. Anchored by
 Eroski Hypermarket and a +4,000 sqm Primark unit
 (European leading fashion specialist) together with a good
 number of relevant tenants such as H&M and Inditex brands.
- Eroski and Primark provide security to the income stream, in terms of size, quality and lease term.
- Focus on the leisure floor and fashion brands, reinforcing its privileged urban location and improving occupancy.

¹ Based on December 2014 appraisal report;

Shopping Centre

Txingudi, Guipuzcoa

Asset Characteristics

Asset Name:	Txingudi
Asset Type:	Shopping Centre
Date of Opening:	1997
Location:	Guipúzcoa
GLA:	9,920 sqm
Acquisition price:	EUR 27.7 m
Price per sqm:	2,789 €/sqm
No. Tenants:	Multi-tenant

Building Capex

Capex committed:	€0.6m
KPI's (Initial)	
Occupancy (%):	94.9% ¹
Net yield on cost (%):	6.7%
Monthly Rent (€/sqm)	€18.8



Location & Profile

- Irún (61,193 inhab.) within Guipuzcoa (Basque Country) on the North Coast of Spain, adjacent to the French border.
- · Catchment (20 min drive): 91,351 inhabitants.
- Consolidated industrial and commercial area with excellent access to the national motorway and the city.
- Footfall 2012: 4M shoppers.





- Located in the Basque Country near the French border.
 One of the areas with the highest GDP and income per capita in Spain.
- Anchored by Alcampo, Decathlon, Norauto, (owner-occupiers) Kiabi and Mango.
- Strong asset management opportunities based on reduction in non-recoverable costs improving vacancy and tenant mix. Reduction in leisure and improvement in fashion brands to improve the balance between Spanish and French customers.

¹ Based on December 2014 appraisal report;

Shopping Centre

Las Huertas, Palencia

Asset Characteristics

Las Huertas
Shopping Centre
1989
Palencia
6,108 sqm
EUR 11.7 m
1,916 €/sqm
Multi-tenant

Building Capex

Capex committed:	€1.0m
IXDI/a (la idal)	
KPI's (Initial)	
Occupancy (%):	83.4% ¹
Net yield on cost (%):	6.9%
Monthly Rent (€/sqm)	€15.8



Location & Profile

- Palencia, within the Castilla y León region in North West Spain. Catchment (20 min drive): 99,310 inhabitants.
- Immediate area comprises a mixed residential and retail area, therefore 50% are pedestrians. Well located, connecting the city centre with the A-67 highway (main connection between Palencia and Valladolid).



- · Only shopping centre in the city of Palencia
- · Main tenants: Sprinter, MerKal, P&B.
- Footfall 2013: 2.3 m visitors.
- Renovation project under consideration aimed at attracting a diversified retail offer to change the positioning from a convenience centre to a fashion based centre, by remodeling and incorporating local specialists and international brands.

¹ Based on December 2014 appraisal report;



Retail Unit

Nuevo Alisal, Santander

Asset Characteristics

Asset Name:	Nuevo Alisal
Asset Type:	Retail Warehouse
Date of Opening:	2010
Location:	Santander
GLA:	7,648 sqm
Acquisition price:	EUR 17.0 m
Price per sqm:	2,223 €/ sqm
No. Tenants:	Multi-tenant
Building Capex	
Capex committed:	€0.0m
KPI's (Initial)	
Occupancy (%):	100% ¹
Net yield on cost (%):	6.8%
Monthly Rent (€/sqm)	€13.6



Location & Profile

- Stand alone unit next to the consolidated El Alisal Retail Park, which has been operational since 2004.
- Located in Santander, capital city in the north of Spain with strong and stable economy and growth potential.
- The retail park features Carrefour, Aki, Worten, Kiabi, Merkal, Galp, Burger King, McDonald's and Mercadona. El Alisal has a GLA of more than 25,000 sqm.
- The Media Markt located in Nuevo Alisal, was in the Spanish Top 10 for sales.



- Media Markt and Toys' r' us are two wellrenowned international retailers.
- Very well located asset, where rent has recently been renegotiated to generate strong cash flow with mid-term potential for consolidation.
- · Recently built and in excellent condition.
- Part of the most successful retail park in the region.

¹ Based on December 2014 appraisal report;



Retail Unit

Villaverde, Madrid

Asset Characteristics

Asset Name:	Villaverde
Asset Type:	Retail Unit
Date of Opening:	2002
Location:	Madrid
GLA:	4,391 sqm
Acquisition price:	EUR 9.1 m
Price per sqm:	2,072 €/sqm
No. Tenants:	Single-tenant
Building Capex	
Capex committed:	€0.1m
KPI's (Initial)	
Occupancy (%):	100% ¹
Net yield on cost (%):	7.5%
Monthly Rent (€/sqm)	€14.8



Location & Profile

- Stand alone unit in a very consolidated residential area. Very well located in a highly populated area.
- Excellent visibility: fronts on to Avenida de Andalucía, the main urban link to the South of Madrid, with connections to the M-30, M-40 and M-45 ring roads.
- Public transport: bus and underground. In front of Villaverde transport interchange.



- Media Markt (part of Metro Group) is the leading electronics retailer in Spain and one of the biggest in Europe.
- The retailer has increased market share over the crisis, benefiting from the closing of a number of competitors and strengthening its position in Spain.
- The rent was renegotiated prior to the acquisition, in order to generate strong cash flow with midterm potential.

¹ Based on December 2014 appraisal report;



Office building

Egeo, Madrid

Asset Characteristics

Asset Name:	Egeo
Asset Type:	Office Building
Location:	Madrid
GLA:	18,254 sqm
Acquisition price:	EUR 64.9 m
Price per sqm.:	3,555 €/sqm
No. Tenants:	Multi-tenant
Building Capex	
Capex committed:	€1.3m
KPI's (Initial)	
Occupancy (%):	100%1
Net yield on cost (%):	5.6%
Monthly Rent (€/sqm)	€15.9





- Located in the North-East of Madrid, outside the M-30 ring road, in Phase I of Campo de las Naciones (5 minutes drive from the airport).
- · Freestanding building.
- · 6 storey building.
- Parking: 340 spaces (1.86 spaces: 100 sqm)
- · Main Tenants: Ineco and Sanofi.





- · Confirmed location.
- Building has two independent distribution wings with an attractive central lobby topped by a large skylight, providing light to the interior areas.
- Opportunity to improve management of building and invest capex to add value by improving energy efficiency.
- Clear potential rental growth.
- 100% occupied at current market rents.

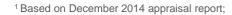
¹ Based on December 2014 appraisal report;

Office building

Arturo Soria 336, Madrid

Asset Characteristics

Asset Name:	Arturo Soria
Asset Type:	Office Building
Location:	Madrid
GLA:	8,663 sqm
Acquisition price:	EUR 24.2 m
Price per sqm.:	2,793 €/sqm
No. Tenants:	Multi-tenant
Building Capex	
Capex committed:	€1.1m
KPI's (Initial)	
Occupancy (%):	84.9% ¹
Net yield on cost (%):	5.4%
Monthly Rent (€/sqm)	€15.6





Location & Profile

- Located in the north east of Madrid, very close to the M-30 ring road and Airport. Quick access to the M-11 (Airport) and A-1 motorways and the M-30 & M-40 ring roads.
- Metro station "Pinar de Chamartín" located 150 m from the building.
- 9 storey freestanding building with plenty of natural light.
- Divisible floor 1,045 sqm in 2/3 units.
- Good average car parking ratio (2.22 spaces: 100 sqm)
- Main Tenants: Banco Santander, Adeslas and Clear Channel.



- Urban and consolidated area with good identity and communications.
- Offers very competitive average rents, €16 per sqm/month, with potential growth.
- Programmed Capex will improve the distribution of the building, enable lease-up of the current vacant space and improve its energy efficiency.

Office building

Card. Marcelo Spínola 42, Madrid

Asset Characteristics

Asset Name:	Marcelo Spinola
Asset Type:	Office Building
Location:	Madrid
GLA:	8,584 sqm
Acquisition price:	EUR 19.0 m
Price per sqm.:	2,213 €/sqm
No. Tenants:	Multi-tenant
Building Capex	
Capex committed:	€9.4m
KPI's (Initial)	
Occupancy (%):	38.0% ¹
Net yield on cost (%):	7.7% ²
Monthly Rent (€/sqm)	€13.9



Location & Profile

- Located in Madrid (North East), inside M-30 ring road.
- · Metro station is 900 m. away from the building.
- 14 storey building above ground, freestanding tower with 4 facades.
- Main Tenants: Maessa, Acer Computer, Sungard.
- Parking: 150 parking spaces (1.75 spaces: 100 sqm)



- Consolidated location with excellent visibility from M-30.
- A repositioning, via full refurbishment of the asset is required, due to under management and low occupancy. Capex: €8.5m.
- This will permit very flexible space (single tenant—multi-tenant) at net rents around €20 per sqm. taking into account the expected market improvement and lack of renovated/new buildings.

¹ Occupancy affected by Total refurbishment of the building.

² With an estimated Occupancy of 95% after total refurbishment in 2015.

Office building

Eloy Gonzalo, Madrid

Asset Characteristics

Asset Name:	Eloy Gonzalo
Asset Type:	Office Building
Location:	Madrid
GLA:	6,231 sqm
Acquisition price:	EUR 12.8 m
Price per sqm.:	2,043 €/sqm
No. Tenants:	Multi-tenant
Building Capex	
Capex committed:	€1.9m
KPI's (Initial)	
Occupancy (%):	96.9% ¹
Net yield on cost (%):	5.2%
Monthly Rent (€/sqm)	€7.9



Location & Profile

- Located in the centre of Madrid, inside M-30 ring road, 1km away from Paseo de la Castellana.
- Metro, 100m away.
- 5 street level retail units (24% of GLA)
- · Main Tenants: Spotify, Territorio Creativo.





- Under-rented 20% below market levels
- The flexibility of its layout and natural day-lighting offer versatile accommodation for a wide variety of office users generating a solid cash-flow on the low unit cost.
- A repositioning, via partial refurbishment of the asset is required. Capex: EUR 1.9 m; average rent clearly below market rents. Opportunity for rental increases.
- The seven floors currently used as office space, also allow for conversion to residential space if vacancy can be achieved.

¹ Based on December 2014 appraisal report;

Logistics Warehouse

Alovera I & Alovera II, Guadalajara

Asset Characteristics

Asset Name:	Alovera I & Alovera II
Asset Type:	Logistics W.
Date of Opening:	1992-2008
Location:	Guadalajara
GLA:	119,147 sqm
Acquisition price:	EUR 44,85 Mn
Price per sqm:	376,42 €/sqm
No. Tenants:	Multi-tenant
Building Capex	
Capex committed:	€5.3m
KPI's (Initial)	
Occupancy (%):	100,0% ¹
Yield on cost (%):	10,03%
Monthly Rent (€/sqm)	€3.4

¹ Based on December 2014 appraisal report;



Location & Profile

- Guadalajara (East), 48 km from Madrid. Facing A-2 (national highway).
- Prime Logistics and industrial area.





- Tenant: Carrefour, Factor 5 & TechData.
- · Very strong logistics location.
- Below replacement cost purchase price avoids risk from new supply.
- · Lack of large warehouses in good locations.
- · Captive clients and a high-tech warehouse.



Residential Portfolio

Juan Bravo 3 and Claudio Coello Building, Madrid

Asset Characteristics

Asset Name:	Juan Bravo
Asset Type:	Residential
Date of Construction:	2015-2017
Location:	Madrid
GLA	31,521* sqm
Acquisition price:	EUR 60** m

(*) 26,203 sqm for development in Juan Bravo 3 and 5,318 sqm corresponds to the Claudio Coello building.

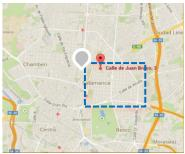
(**) Corresponds to 50% of the JV with PIMCO



Location & Profile

- Location in Salamanca district, the most exclusive area in Madrid.
- Total 26,203 sqm to develop residential units for sale.
 5,318 sqm belongs to a residential building in Claudio Coello.
- Fully licensed plot of land for a new-build residential building, with no building refurbishment limitations.
- Opportunity to define units with areas that are fully adapted to current demand. The land allows for the construction of a stand-alone building, providing excellent natural light and ventilation options.
 Possibility of interior designed common areas providing XXI century services.





- The property will be the most exclusive residential development in Madrid since 2006
- High demand and a lack of supply of luxury residential apartments in Madrid.
- Construction costs have dropped significantly due to the real estate crisis, while quality has increased.
- Projects with high customisation options are performing very well in the market.

